
This Week @MidwayTrades Week Ending August 13, 2021

BitChute/GabTV: MidwayTrades https://midwaytrades.com



Disclaimer

This presentation is for educational purposes only. Nothing in this presentation is intended to be trading or financial advice.



Economic News of the Week

Monthly	Weekiy	Daily	Today	Change Timezone
Jan Feb	Mar Apr May	Jun Jul	Aug Sep Oct	Nov Dec
1 2 3 4 5 6 Monday Aug 9	7 8 9 10 11 12 Tuesday Aug 10	13 14 15 16 17 18 19 Wednesday Aug 11	20 21 22 23 24 25 Thursday Aug 12	26 27 28 29 30 31 Friday Aug 13
JOLTS REPORT • 10:00 AM ET Raphael Bostic Speaks 10:10 AM ET Thomas Barkin Speaks 11:30 AM ET 3-Month Bill Auction 11:30 AM ET 6-Month Bill Auction 11:30 AM ET Investor Movement Index • 12:30 PM ET	4-Week Bill Settlement 8-Week Bill Settlement NFIB Small Business Optimism Index (CONSENSUS) • 6:00 AM ET Productivity and Costs (CONSENSUS) • 8:30 AM ET Redbook • 8:55 AM ET 4-Week Bill Announcement 1:00 AM ET 8-Week Bill Aunouncement 1:00 AM ET 52-Week Bill Auntion 1:30 AM ET 3-Yr Note Auction 1:30 PM ET Charles Evans Speaks 2:30 PM ET U.S. Equity Settlement	7:00 AM ET CPI CONSENSUS) 8:30 AM ET Atlanta Fed Business Inflation Expectations 10:00 AM ET EIA Petroleum Status Report 10:30 AM ET Raphael Bostic Speaks 10:30 AM ET Esther George Speaks 12:00 PM ET 10:Yr Note Auction 100 PM ET Treasury Statement CONSENSUS) 2:00 PM ET	3-Month Bill Settlement 6-Month Bill Settlement 52-Week Bill Settlement Jobless Claims CONSENSUS 8:30 AM ET PII-Final Demand CONSENSUS 8:30 AM ET 1:00 AM ET 3-Month Bill Announcement 1:00 AM ET 20-Yr Bond Announcement 1:00 AM ET 30-Yr TIPS Announcement 1:00 AM ET 30-Yr TIPS Announcement 1:00 AM ET 30-Yr TIPS Announcement 1:30 AM ET 8-Week Bill Auction 1:30 AM ET 1:00 PM ET Fed Balance Sheet • 4:30 PM ET	Import and Export Prices CONSENSUS • 8:30 AM ET Conserver CONSENSUS • 10:00 AM ET Baker Hughes Rig Count • 1:00 PM ET U.S. Equity Settlement
0.s. equity settlement 8-11-21	0.s. Equity Settlement 8-12-21	8-13-21	8-16-21	0.s. Equity settlement 8-17-21

ECONODAY:

mportant Legal Notice: Econoday has attempted to verify the information contained in this calendar. However, any aspect of such info may change without notice. Econoday does not provide investment advice, and does not represent that any of the information or related analysis is accurate or complete at any time.

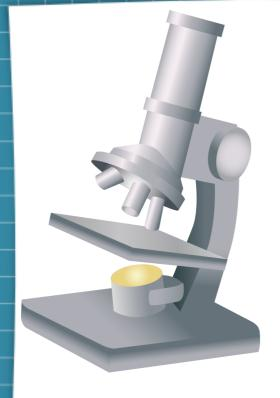
Legal Notices © 1998-2021 Econoday, Inc. All Rights Reserved.

Market Moving Indicators Merit Extra Attention


 Other Key Indicators CONSENSUS) Consensus Info Available

The Week That Was

- Theme: "Taking Some Profits"
- Start of Week: 2 Trade
 - SPX 11-day Narrow Calendar (2-lot) DIT: 7
 - SPX 23-day Narrow Calendar (5-lot) DIT: 5
- Opened Trades: 1 Trade
 - Weds: SPX 23-day Narrow Calendar (7-lot)
- Closed Trades: 1 Trade
 - Mon: SPX 11-day Narrow Calendar (2-lot)
 - \$-500.40 (-33%) in 7 days
 - Fri: SPX 23-day Narrow Calendar (5-lot)
 - \$199.00 (6%) in 9 days
 - Fri: SPX 23-day Narrow Calendar (7-lot)
 - \$296,80 (9%) in 2 days
 - Balance: **\$-4.60**
- Ended Week: Cash



Off to the Lab!



Thank you for your time. Let's keep talking! GabTV: MidwayTrades Gab: @MidwayTrades BitChute: MidwayTrades Email: midway@midwaytrades.com https://midwaytrades.com Reddit: r/options [u/MidwayTrades]

